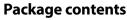


INSIGNIA

Quick Setup Guide USB Keyboard | NS-PNK5001/NS-PNK5001-C

Keyboard features




- Wired keyboard
- Quick Setup Guide

System requirements

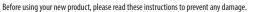
- Windows® 8.1, Windows® 8, Windows® 7, Windows Vista®, or Mac OS 10.X or higher
- One available USB port

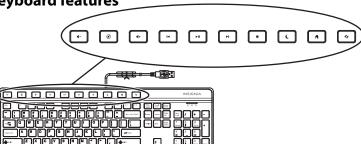
Setting up your keyboard

• Plug the keyboard into an available USB port on your computer. Windows automatically finds and installs the appropriate driver and you can immediately begin using your keyboard.









Shortcut keys

lcon	Function	Description
∢ -	Volume down	Press to decrease the volume. Hold down to decrease the volume quickly.
۲	Mute	Press to turn the sound off.
4 +	Volume up	Press to increase the volume. Hold down to increase the volume quickly.
14	Previous	Press to select the previous music or video track.
►II	Play/Pause	Press to play or pause music or video.
M	Next	Press to select the next music or video track.
	Stop	Press to stop playing music or video.
C	Sleep	Press to put your computer into sleep mode.
H	Home	Press to open a home page in your browser.
9	Refresh	Press to reload an open web page.



•

 (\bullet)

year will say the a such



NS-PNK5001_NS-PNK5001-C_15-0024_QSG_V3_EN.ai 2 1/14/2015 3:21:21 PM

Cleaning your keyboard

• Wipe the keyboard with a damp, lint-free cloth.

Troubleshooting

My keyboard is not working.

- · Make sure that your computer meets the system requirements.
- Make sure that your USB cable is securely attached to the USB port on your computer.
- Try connecting your keyboard to a different USB port on your computer.

Specifications

 $\begin{array}{l} \mbox{Dimension (L\timesW\timesH): } 17.32\times5.78\times1.18\mbox{ in. }(44.0\times14.7\times3.0\mbox{ cm})\\ \mbox{Weight: } 17.46\mbox{ oz. }(.495\mbox{ kg})\\ \mbox{Cable length: } 59\mbox{ in. }(1.5\mbox{ m}) \end{array}$



Legal notices

FCC Statement

This device complies with Part 15 of the FCC Rules. Operation is subject to the following two conditions: (1) this device may not cause harmful interference, and (2) this device must accept any interference received, including interference that may cause undesired operation. This equipment has been tested and found to comply with the limits for a Class B digital device, pursuant to Part 15 of the FCC Rules. These limits are designed to provide reasonable protection against harmful interference in a residential installation. This equipment generates, uses and can radiate radio frequency energy and, if not installed and used in accordance with the instructions, may cause harmful interference to radio communications. However, there is no guarantee that interference will not occur in a particular installation. If this equipment does cause harmful interference to radio or television reception, which can be determined by turning the equipment off and on, the user is encouraged to try to correct the interference by one or more of the following measures:

- · Reorient or relocate the receiving antenna.
- Increase the separation between the equipment and receiver.
- Connect the equipment into an outlet on a circuit different from that to which the receiver is connected.
- Consult the dealer or an experienced radio/TV technician for help.

Warning: Changes or modifications not expressly approved by the party responsible for compliance could void the user's authority to operate the equipment. IC Statement

CAN ICES-3 (B)/NMB-3 (B)

One-year limited warranty

For complete warranty, visit www.insigniaproducts.com.

Contact Insignia

1-877-467-4289 (U.S. and Canada) or 01-800-926-3000 (Mexico) www.insigniaproducts.com

INSIGNIA is a trademark of Best Buy and its affiliated companies. Registered in some countries. Distributed by Best Buy Purchasing, LLC 7601 Penn Ave South, Richfield, MN 55423 U.S.A. ©2015 Best Buy. All rights reserved. Made in China

V3 ENGLISH 15-0024







